L18P Lubricator Manual, One Shot

1

Operation

The L18P Lubricator is a spring return piston pump. Pushing the operating handle down raises a piston and compresses a spring. Releasing the handle discharges oil into the system. Oil viscosity does not affect discharge volume, but may affect system pressure.

Technical Data

| Reservoir Capacity | 1 liter |
|---|---|
| Lubricator Inlet Filter 40 micron particle separation | |
| Discharge Pressure | 65 psi maximum |
| Factory Discharge Setting | 18cc |
| lischarge Volume Per Stroke 6 to 18cc infinitely adjustable | |
| Viscosity range | 150 to 8,000 SSU at operating temperature |

Notes Regarding Use

- 1. Lubricator inlet filter should be inspected periodically and cleaned/replaced as required.
- 2. Discharge pressure will decrease as discharge volume decreases and the number of meter units in the system increases.

System & Limitations

Use Type F meter units. Do not exceed 70 meter units. To calculate system flow (ø), refer to Bijur Engineering Manual. Do not exceed figures shown below.

Maximum Permissible Total System Flow (ø)

| CC Pe | er Shot 🗖 | 6 | 9 | 12 | 15 | 18 |
|-----------|--------------|--------|--------|--------|--------|--------|
| Stro | ke Setting 🗖 | 15/64″ | 23/64″ | 31/64″ | 19/32″ | 23/32″ |
| | 15 | 1750 | 2400 | 2900 | 3500 | |
| | 20 | 1500 | 1800 | 2200 | 2600 | 3400 |
| Units (#) | 25 | 1230 | 1450 | 1700 | 2000 | 2500 |
| | 30 | 950 | 1150 | 1400 | 1700 | 2100 |
| Meter U | 40 | 780 | 930 | 1100 | 1300 | 1600 |
| Me | 50 | 640 | 770 | 920 | 1100 | 1400 |
| | 60 | 570 | 680 | 810 | 960 | 1200 |
| | 70 | 500 | 600 | 720 | 860 | 1080 |
| | | | | | | |

Startup Instructions

Fill reservoir; operate lubricator until oil flows freely at all bearings.

BIJUR DELIMON INTERNATIONAL

(919) 465 4448 LOCAL (800) 631 0168 TOLL-FREE (919) 465 0516 FAX

WWW.BIJURDELIMON.COM

2100 Gateway Centre Blvd., Suite 109 Morrisville, NC 27560

21968 · R4 05/09







Maintenance

Filter Replacement

A filter at pump inlet protects the lubricating system and should be inspected every six months. If not clean, replace. To remove filter, pry out snap ring with screwdriver and remove filter disc and screens. To re-install, insert in the following order: filter disc support (coarse screen), filter disc screen (fine screen), filter disc, filter clamp ring and filter snap ring.

How to Order

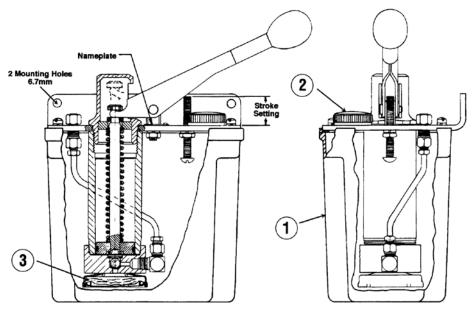
| Name | Handle Orientation | Part # |
|-------------------|--------------------|--------|
| Lubricator L18P-R | right | D3033C |
| Lubricator L18P-L | left | D3217C |

When ordering, specify name, description and part number, e.g. Lubricator L18P-R, Right Hand, Part #D3033C.

Service Parts

Order by part number and name shown in table. Include complete part number and serial letters as shown on the nameplate. Example: S109 Filter Group for Lubricator D3033C Serial ID. For major repairs requiring parts not identified on the drawing, return lubricator for factory rebuilding and adjustment. All identified parts are identical for both L18P-R (right hand) and L18P-L (left hand) operation. If a new lubricator is required for replacement, order by part number and serial letters shown on nameplate.

| Item | Part # | Description |
|------|-----------|--------------------------|
| 1 | 20324-KIT | Reservoir Assembly Group |
| 2 | B9230C | Filler Cap |
| 3 | S109 | Filter Group |



BIJUR DELIMON INTERNATIONAL

(919) 465 4448 LOCAL (800) 631 0168 TOLL-FREE (919) 465 0516 FAX

WWW.BIJURDELIMON.COM

2100 Gateway Centre Blvd., Suite 109 Morrisville, NC 27560

21968 · R4 05/09

ATTENTION

Use clean oil only of the type and viscosity recommended by machine manufacturer.

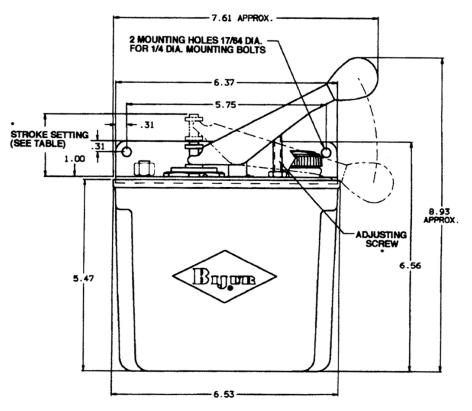
ATTENTION

Replace filter group annually.

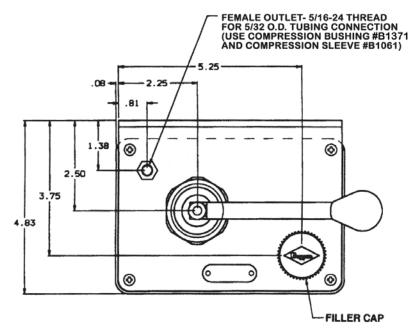


Dimensional Schematic

Front View



Top View



Measurements shown in inches.

Illustrations are not binding in detail. Designs are subject to modification and improvement without notice.

BIJUR DELIMON INTERNATIONAL

(919) 465 4448 LOCAL (800) 631 0168 TOLL-FREE (919) 465 0516 FAX

WWW.BIJURDELIMON.COM

2100 Gateway Centre Blvd., Suite 109 Morrisville, NC 27560